

Please log into Purple Mash and complete the 2Do tasks on there as well. Send them back to us so we can see what lovely work you have been doing.


Try and complete the maths and literacy activities in the morning and leave the RE, Science and Creative for the afternoon.

Please do send us photographs via the email addresses provided as we would love to see the children's creations. We can't wait to see what wonderful work you have been up to at home.

Mrs Chavda (1 Joshua) <u>achavda@stanthonys.slough.sch.uk</u>

Miss McBrearty (1 Ruth) hmcbrearty@stanthonys.slough.sch.uk

	TUESDAY	WEDNESDAY	THURSDAY			
Prayer						




ding the balloons instead so you don't need to print this off. Add smiley faces and sad faces on the balloons then add the words o

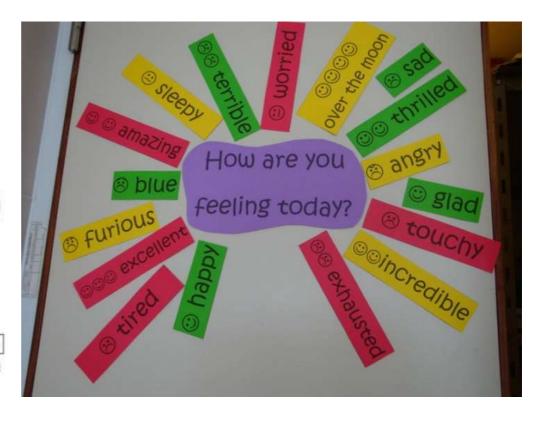
Let's recap

Task 1

The clown has mixed-up feelings. Write words that make him happy in the smiley balloons and words that make him sad in the unhappy-looking balloons. You can either choose from the following list of words or find some words of your own:



If you have lots of ideas, make some more balloons for the clown and write happy or sad words in them.



day - you can read a story you have got in your school bag, books you may have from the library or books you have at home. You are able to read parts ay to do this. If you need an adult to help you with reading, find a time when they are available to help you. If you have an older sibling in your house, n

e.g.

To make arrays

You'll need the objects you used yesterday again today.

Maths

To recognise odd and even numbers

Even numbers are numbers that we say when we count in 2's. Try to learn these rhymes to help you recognise odd and even numbers.

I'm a number cruncher and my name is Stephen,

Maths

To make equal groups

Today we are going to making equal groups of objects.

Tak Tak mak em Arrange the objects into 2 rows, with 4
objects in each row.
Yesterday we did repeated addition. A
quicker way of doing this is called
multiplication.

This is the sign we use when we multiply ×
Your objects should be laid out like this.
The lines that go across are called rows.
The lines that go down are called columns.

The lines that go down are called columns.

Looking at the

rows we can say 2 rows of 4 = 8

And

4 columns of 2 = 8

Repeat this with 2 rows but different numbers of columns.

Challenge Experiment with 5 and 10 columns.

I like numbers that are even. Even numbers taste just great. They end in 0,2,4,6 and 8

I'm a number cruncher and my name is Bod.

I like numbers that are odd.

Odd numbers taste just fine,

They end in 1,3,5,7 and 9

Use this website to generate random numbers.

https://www.roomrecess.com/Tools/RandomNumberPicker/go.html

Make two columns on a piece of paper. Odd numbers in one column and even numbers in the other. Sort the numbers from the number generator or use your own number cards.

Start by taking a handful of your objects and count how many you have. Now divide them up into groups of 2. This is the sign

Non

beti

'One

Who

obje

have

that we use when we divide ÷



(If you have one left over, put it to the side.)

How many groups of two have you made?

If you started with 6, you will have made 3

groups of 2. We can say 6 ÷ 2 = 3

Repeat with different numbers of objects to share.

Challenge
Experiment with putting your objects into groups of 5 and 10.
Can you say the multiplication number

sentence?



Keeping Active!

We now have free access to online PE lessons and games. Use this website to log on. There's lots of fun activities for each week on here.

The website is: https://home.jasmineactive.com/

Username: parent@stanthonys-2.com

		Password: stanthonys		
in sed /. <u>ear-</u> 2-1	Literacy Lesson 2 You can watch this story on YouTube before you do any more work so you have a recap of what this story is about. Then you will find the lesson materials on the link below: https://www.thenational.academy/year- 1/english/to-commit-a-story-to- memory-year-1-wk2-2	Literacy Lesson 3 This lesson is all about using capital letters for proper nouns. E.g. names, names of places. https://www.thenational.academy/year-1/english/to-use-capital-letters-for-proper-nouns-year-1-wk2-3	Literacy Lesson 4 Today, you will be beginning to write your story. Follow what the teacher asks you to do online. https://www.thenational.academy/year-1/english/to-begin-to-write-our-story-year-1-wk2-4 To begin to write our story	y <u>htt</u> <u>1</u>
	Ord-to-nort-hours: 1-hours 3	<u>Science</u>	Crea	ative

Can you make a London Bus like in Katie's stor

